DISABILITY SPORT AND CBS-U 54182 RECREATION **CREMORNE VIC 3121**



NEW CORPORATE WORKSPACE PROJECT

PROJECT ADDRESS: LEVEL 1, 341 GEORGE STREET, FITZROY VIC 3065

INTERIOR DESIGNER: SUSAN ILLINGWORTH CONCEPT COMMERCIAL INTERIORS 03 9650 8494 PROJECT MANAGER: ANTOINE LAVIGNE - CONCEPT COMMERCIAL INTERIORS 0400 821 432 0413 751 617 **CLIENT REPRESENTATIVE: BEN MENSINK** - CONCEPT COMMERCIAL INTERIORS TECHNICAL DESIGNER: **ERWIN ADAO** - CONCEPT COMMERCIAL INTERIORS 03 9650 8494 **TECHNICAL DESIGNER:** MIGUEL TAGULINAO - CONCEPT COMMERCIAL INTERIORS 03 9650 8494

DRAWING INDEX

DRAWING TITLE	REV.	ISSUE DATE	DESCRIPTION
A1.00 - PROJECT TITLE SHEET & DRAWING REGISTER	-	24.08.22	ISSUE FOR CONSTRUCTION
A1.01 - EXISTING CONDITION	_	24.08.22	ISSUE FOR CONSTRUCTION
A1.02 - PARTITION PLAN	-	24.08.22	ISSUE FOR CONSTRUCTION
A1.03 - EXISTING REFLECTED CEILING PLAN	-	24.08.22	ISSUE FOR CONSTRUCTION
A1.04 - PROPOSED REFLECTED CEILING PLAN	_	24.08.22	ISSUE FOR CONSTRUCTION
A1.05 - FURNITURE LAYOUT PLAN	-	24.08.22	ISSUE FOR CONSTRUCTION
A1.06 - FINISHES PLAN	-	24.08.22	ISSUE FOR CONSTRUCTION
A1.07 - FIRE HYDRANT PLAN	-	24.08.22	ISSUE FOR CONSTRUCTION
A1.08 - DISTANCE OF TRAVEL	-	24.08.22	ISSUE FOR CONSTRUCTION
A1.09 - HYDRAULICS PLAN	-	24.08.22	ISSUE FOR CONSTRUCTION
A1.10 - POWER & DATA PLAN	-	24.08.22	ISSUE FOR CONSTRUCTION

□Preliminary	GENERAL NOTES: This copyright on this drawing is reserved.	WALL TYPE LEGEND			DESCRIPTION	DESIGN AND BUILD:			
☐ Approval	It is issued to you in confidence and must not be reproduced or disclosed to third parties without our prior permission. Do not scale from this drawing.	FULL HEIGHT PARTITION WALL	FULL HEIGHT NEW YORK STYLE GLAZING	-	FIRST ISSUE OF DRAWINGS	24.08.22		6006	toot
☐ Building Permit	Any discrepancies in dimensions or details on or between these drawings	FULL HEIGHT STANDARD GLAZING	CUSTOM-HEIGHT PARTITION + STANDARD GLAZING ABOVE					CONC	
■ Construction □ Information	should be drawn to our attention. All dimensions are in millimetres unless noted otherwise. Any surveyed information incorporated within this drawing cannot be quaranteed as accurate unless confirmed by fixed dimension.	CUSTOM-HEIGHT PARTITION WALL	CUSTOM-HEIGHT PARTITION + NEW YOUR STYLE				-	p: (03) 965	0 8494
☐ As Built	Square metreage areas noted on this drawing are approximate only and have not been measured in accordance the property council of Australia's method of measurement guidelines 2019. Do not use to calculate nett lettable area.	DEMOLITION WORKS	GLAZING ABOVE						: Hello@conceptci.com.au :: www.conceptci.com.au

☐ PDF by others ☐ CAD by others ☐ Papercopy by others Survey by CCI **GENERAL NOTES COMMERCIAL** ABOVE BENCH ADJ ADJUSTABLE SHELF DO NOT SCALE PLANS, USE WRITTEN DIMENSIONS ONLY. THE BUILDER SHALL BE RESPONSIBLE FIX FIXED SHELF IRRESPECTIVE OF ANY NOTATIONS, OMISSIONS OR IRREGULARITIES HEREIN FOR ENSURING THAT ALL JOINERY NUMBER JXX DIMENSIONS, MATERIALS, SERVICES ETC. ARE CORRECT AND THAT WORKS COMPLY WITH THE BUILDING **UNDER BENCH** CODE OF AUSTRALIA, RELEVANT AUSTRALIAN STANDARDS, LOCAL LAWS AND AUTHORITIES. FINISHES CODES ACOUSTIC PANELLING **PBXX PINBOARD** ALL TIMBER FRAMING UNLESS SPECIFIED OTHERWISE BY ENGINEERS TO BE IN ACCORDANCE WITH AS BLINDS BI XX CAXX CARPET

FBXX

FTXX

MTXX

PTXX

SSXX

VNXX

VPXX

WPXX

WTXX

CTXX

SNXX

TIXX

BFXX

BINXX

CMXX

DWXX

FRXX

HDXX

HWU

MWXX

BCWU

BAWU

SKXX

TVXX EQXX

ARXX

WCXX

URXX

BRXX

GRXX

TRXX

WRXX

SDXX

PDXX

MRXX

SWXX

SCTXX

SNXX

HKXX

FWXX

SGXX

FURNITURE CODES

TPXX

CHXX

STXX TAXX

WHXX WSXX

MAXX

CPUXX RGXX

SCXX

FABRIC

METAL

PAINT

FLOOR TILE

LAMINATE

STONE FINISH

STAINLESS STEEL

VENETIAN PLASTER

CEILING TILE AND GRID

TILE TACTILE INDICATORS

WALL PANELLING

WALLPAPER

STAIR NOSING

BAR FRIDGE

COFFEE MACHINE

JOINERY HANDLE HOT WATER UNIT

BILLI BOILING/CHILLED

BILLI BOILING/AMBIENT

ARTIFICIAL PLANTS

DISHWASHER

MICROWAVE

WALL TILE

CODES

BIN

FRIDGE

SINKS

URINALS

BATHROOMS

BATHROOMS

BATHROOMS

SHOWER SETS

BATHROOMS

FLOOR WASTE

TOILET PARTITIONS

EXISTING CHAIRS STORAGE

MONITOR ARMS

CPU HOLDERS

SCATTER CUSHIONS

SCATTER THROW RUGS

H00KS

SIGNAGE

CHAIRS

TABLES EXISTING TABLES WHITEBOARD

VINYL FLOORING OR WALLS

ENGINEERED TIMBER FLOORING

CURTAIN FABRIC AND ACCESSORIES

KITCHEN AND BATHROOM MIXERS

EQUIPMENT (PRINTERS, PLOTTERS,

WC BACKREST FOR ACCESSIBLE

GRAB RAILS FOR ALL BATHROOMS

TOILET ROLL DISPENSERS FOR ALL

WASH BASINS FOR ALL BATHROOMS

SHELVES FOR ALL BATHROOMS AND

HAND DRYERS FOR ALL BATHROOMS

PAPER TOWEL DISPENSERS FOR ALL

SHOWER SEAT FOR BATHROOMS

SHOWER CURTAIN TRACK FOR ALL

ACCESSIBLE SHOWER CURTAIN

SURFACE MOUNTED LOOSE RUGS

24.08.22

A1.00

SOAP DISPENSERS FOR ALL BATHROOMS AND KITCHENS

MIRRORS FOR ANYTHING

SHREDDERS, RECYCLE BINS, COMMS RACK, PC UNITS IN CREDENZAS)

GLAZING:

GLAZING THICKNESS: 10.38mm. ALL GLAZING TO BE IN ACCORDANCE WITH AS 1288-2006.

ALL WET AREA FLOORS TO COMPLY WITH PART F1.7 OF THE BUILDING CODE OF AUSTRALIA (BCA) AND AS

MECHANICAL VENTILATION:

MECHANICAL VENTILATION IF REQUIRED, TO BE PROVIDED IN ACCORDANCE WITH AS1668. SMOKE DETECTION & ALARM SYSTEM IF REQUIRED, TO BE INSTALLED IN ACCORDANCE WITH E2.2A BCA & TO BE

EMERGENCY LIGHTING

EMERGENCY LIGHTING AND EXIT SIGN TO COMPLY WITH AS/NZ 2293.1: 2018. EXIT SIGNS TO COMPLY WITH AS/NZ 2293.1: 2018. WARNING SIGNS TO LIFT TO BE MINIMUM 10MM HIGH FOR CAPITAL LETTERS E3.3 BCA 2019.

OPERATION OF EXIT DOORS TO BE OPENABLE WITHOUT KEY FROM INSIDE OF TENANCY BY SINGLE HAND. DOWN ON PUSHING ACTION ON A SINGLE DEVICE LOCATED 900-1100 FROM DOOR LEVEL TO COMPLY WITH

EXIT DOORS TO ANY TENANCY OVER 200M2 MUST BE ABLE TO OPEN OUTWARDS TO COMPLY WITH D2.2.0 OF

ARTIFICIAL LIGHTING TO BE PROVIDED THROUGHOUT THE BUILDING IN ACCORDANCE WITH AS 1680.0

SPRINKLER (IF REQUIRED):

SPRINKLER SYSTEM TO BE PROVIDED IN ACCORDANCE WITH AS 2118 ANY CHANGES TO EXISTING SPRINKLER TO BE IN ACCORDANCE WITH AS 2118.1: 2017.

FIRE EXTINGUISHERS :

FIRE EXTINGUISHERS TO BE PROVIDED BY LANDLORD OR TENANT IN ACCORDANCE WITH AS 2444 - 2001 FIRE EXTINGUISHERS TO BE PLACED BY LANDLORD OR TENANT TO COMPLY WITH AS2419.1: 2005, AND CLAUSE E1.3 OF THE BCA 2019 2A40B(E) DRY CHEMICALS - 15 METERS FROM ELECTRICAL SWITCHBOARD. SMOKE DETECTION & ALARM SYSTEM IF REQUIRED TO BE INSTALLED IN ACCORDANCE WITH E2.2a BCA & TO BE INTERCONNECTED.

FIRE SERVICES BY LANDLORD / BUILDING OWNER:

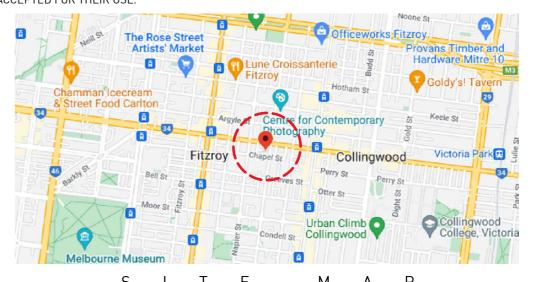
ANY FIRE HOSE PROVIDED MUST BE COMPLIANT AND IN ACCORDANCE WITH AS 2441

ANY FIRE HYDRANTS PROVIDED MUST BE COMPLIANT TO AS 2419.1 - 2005.

BASE BUILDING LIGHTING ALTERATIONS TO COMPLY WITH PART J5 ARTIFICIAL LIGHTING AND POWER TO COMPLY WITH PART J6.

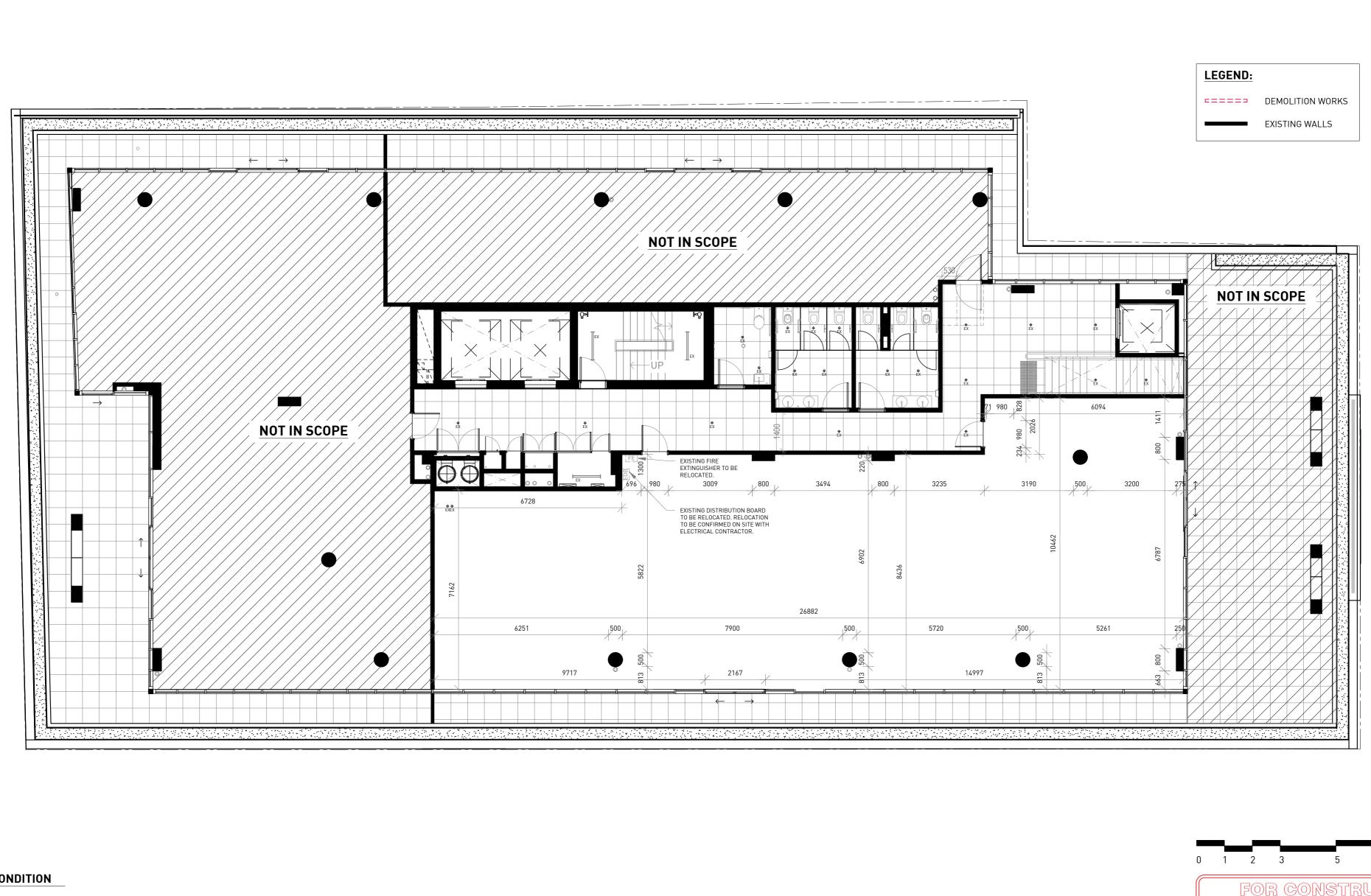
THESES PLANS HAVE BEEN PREPARED FOR THE EXCLUSIVE USE OF THE CLIENT AND FOR THE PURPOSED EXPRESSLY NOTIFIED TO THE AUTHOR. ANY OTHER PERSON WHO USES OR RELIES ON THESE PLANS WITHOUT THE AUTHOR'S WRITTEN CONSENT DOES SO AT OWN RISK AND NO RESPONSIBILITY IS ACCEPTED BY THE AUTHOR FOR SUCH USE AND/OR RELIANCE

THESE NOTES ARE NEITHER EXHAUSTIVE NOR A SUBSTITUTE FOR REGULATIONS. STATUTORY REQUIREMENTS, BUILDING PRACTICE OR CONTRACTUAL OBLIGATIONS GUIDELINES. NO RESPONSIBILITY IS ACCEPTED FOR THEIR USE.



DOWNLIGHT FLXX PENDANT LIGHT PLXX WLXX WALL LIGHT

DISABILITY SPORT AND RECREATION SI EA/MT DISABILITY SPORT LEVEL 1, 341 GEORGE STREET 1133 FITZROY VIC 3065 NTS @ A2 PROJECT TITLE SHEET & DRAWING REGISTER

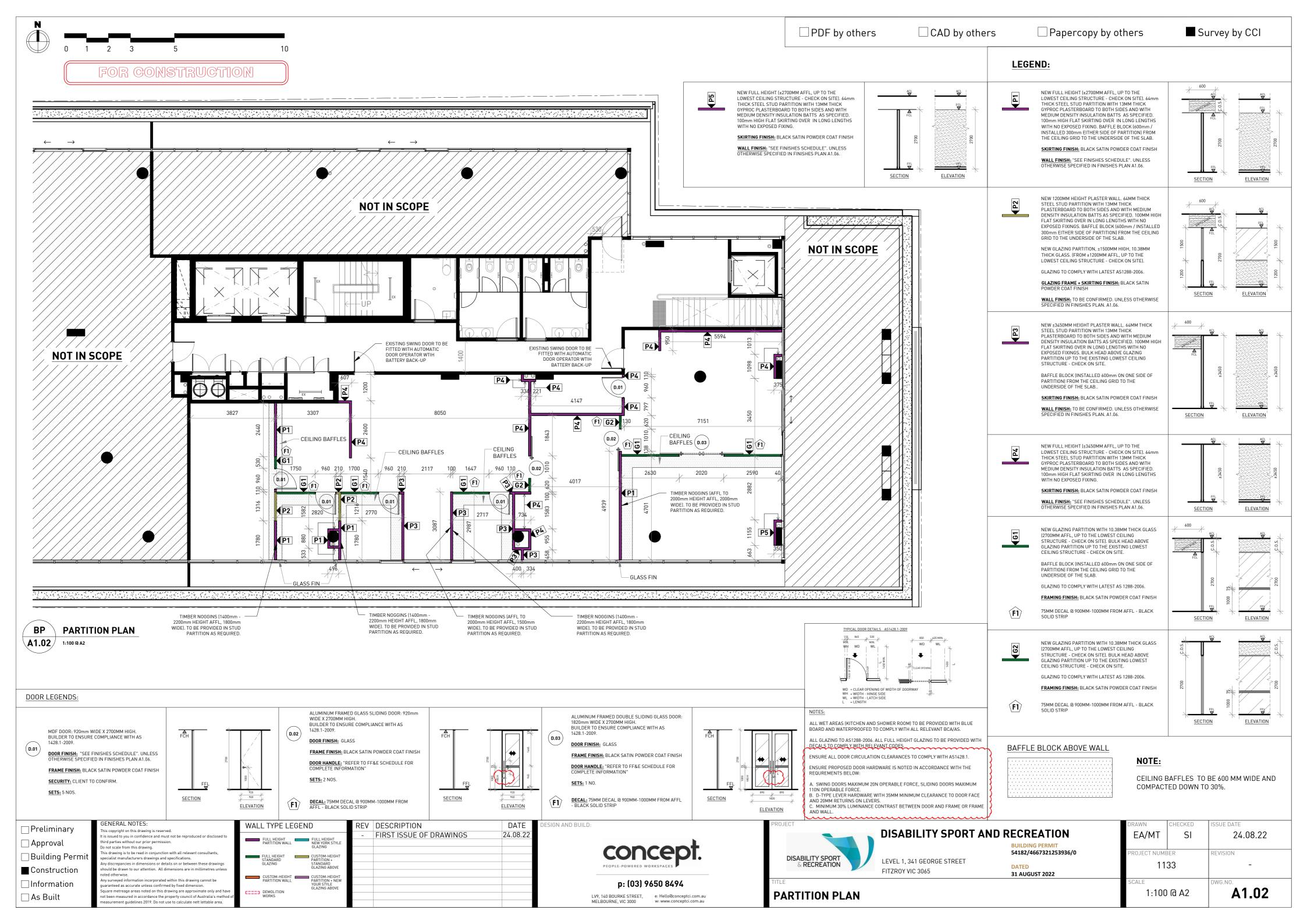


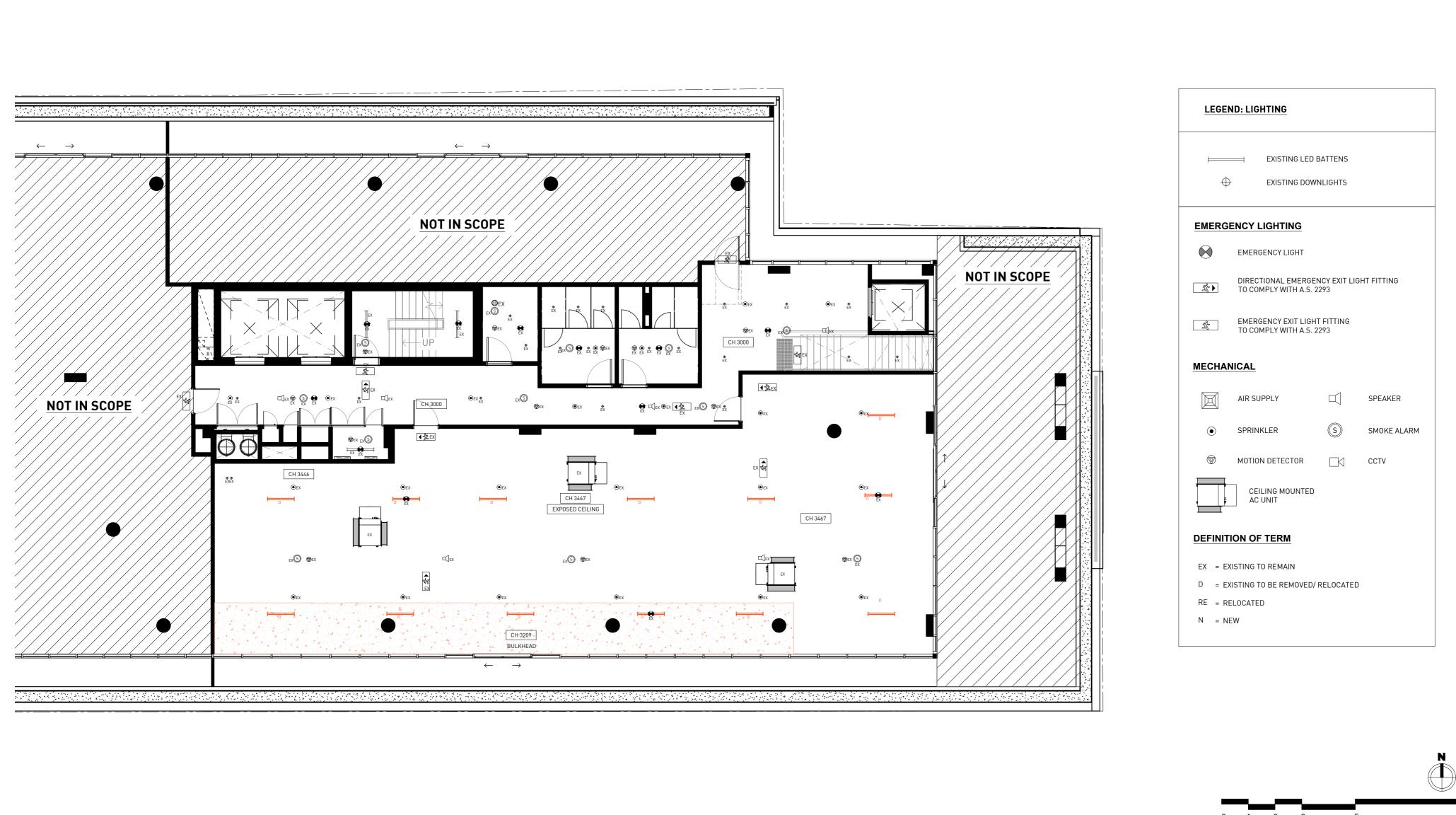
 \square PDF by others

 \square CAD by others

 \square Papercopy by others





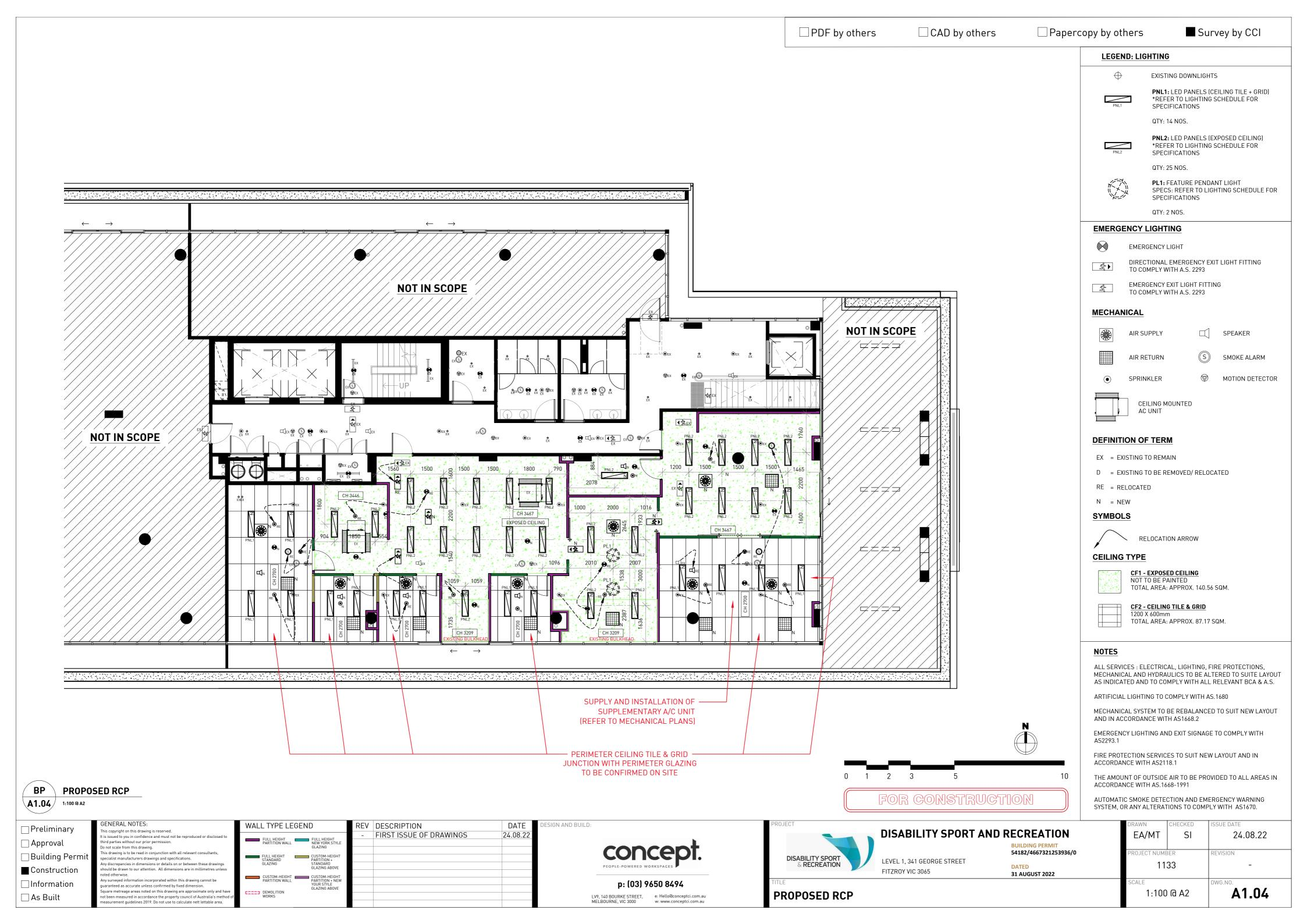


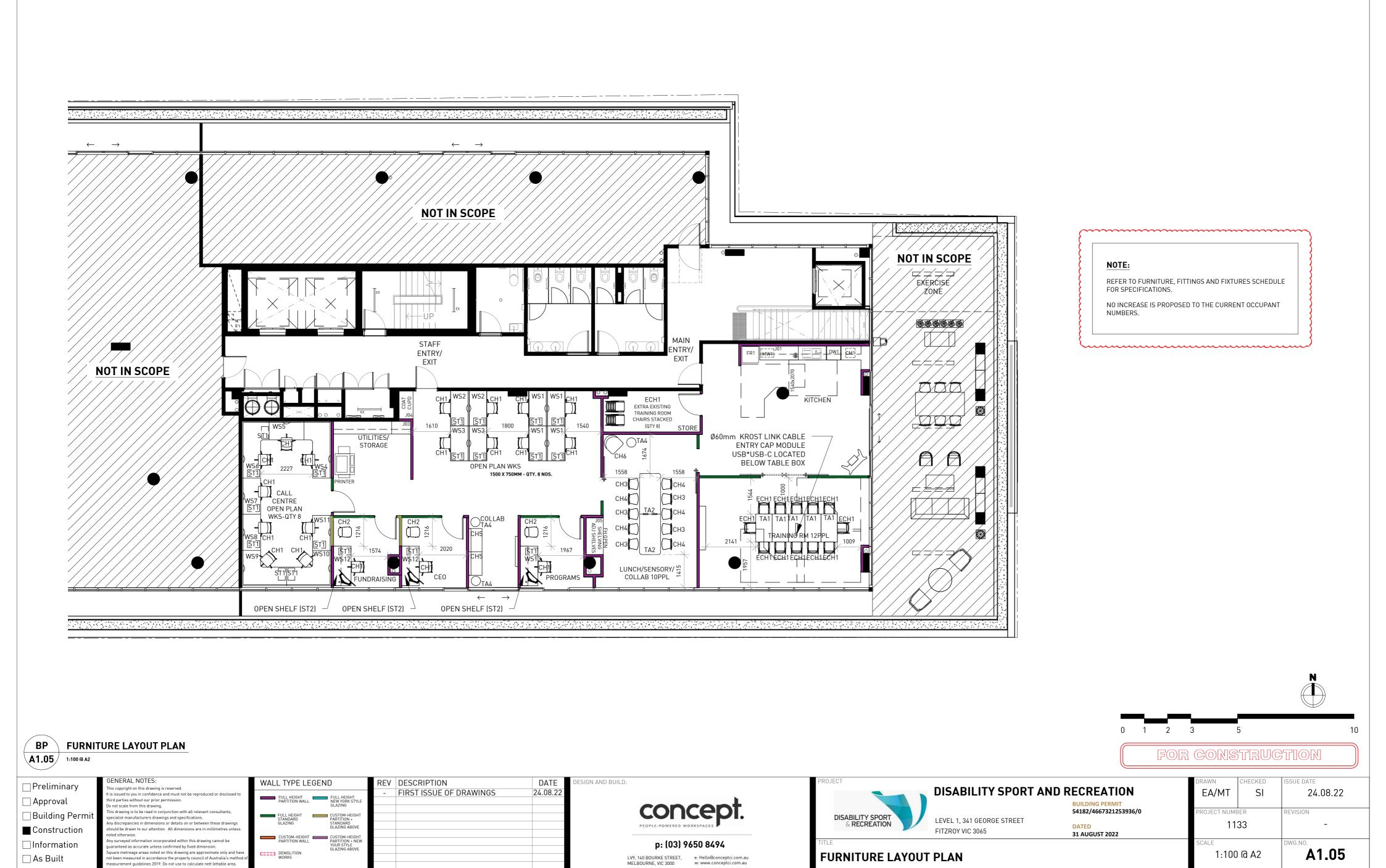
 \square CAD by others

 \square PDF by others

 \square Papercopy by others



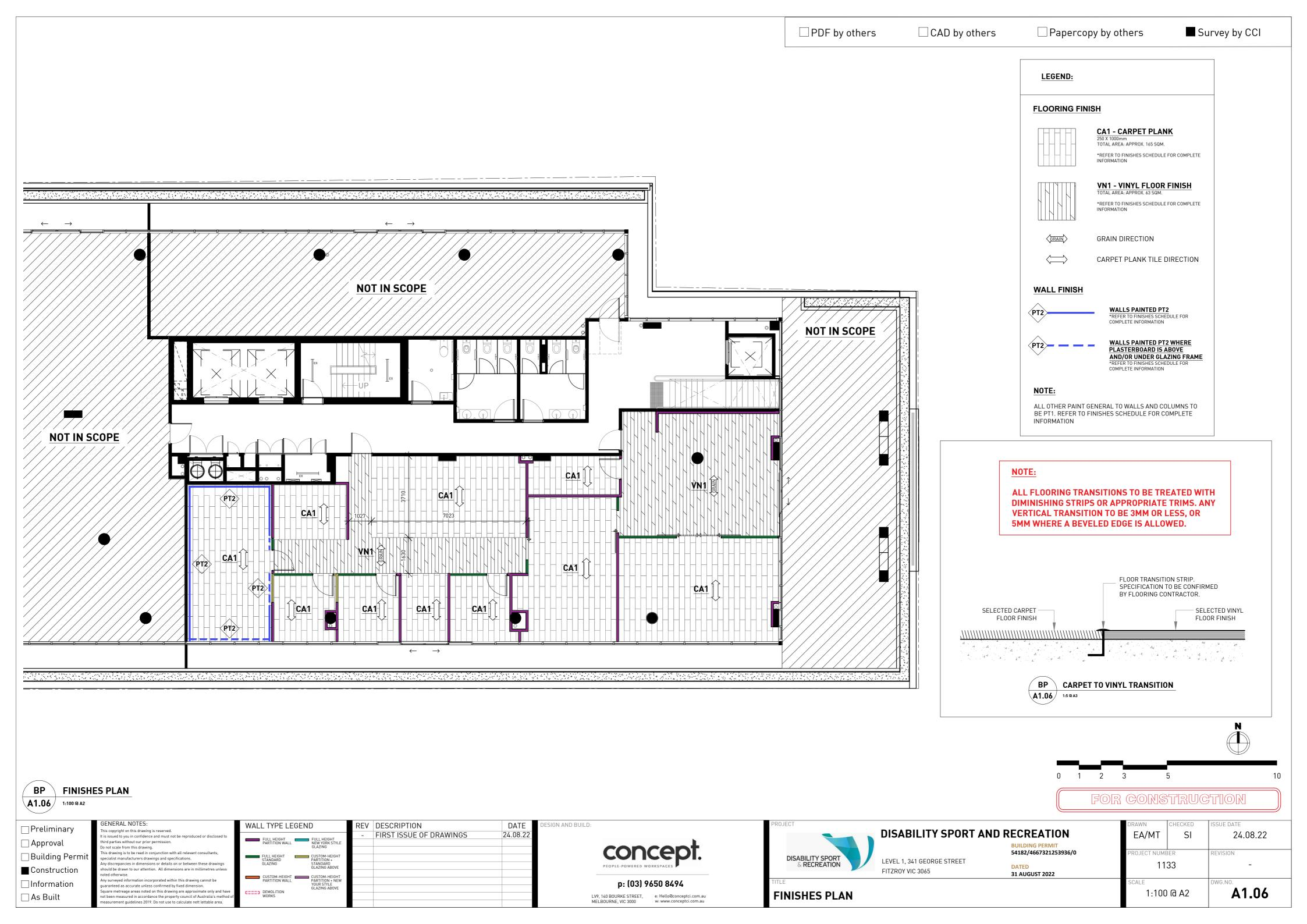


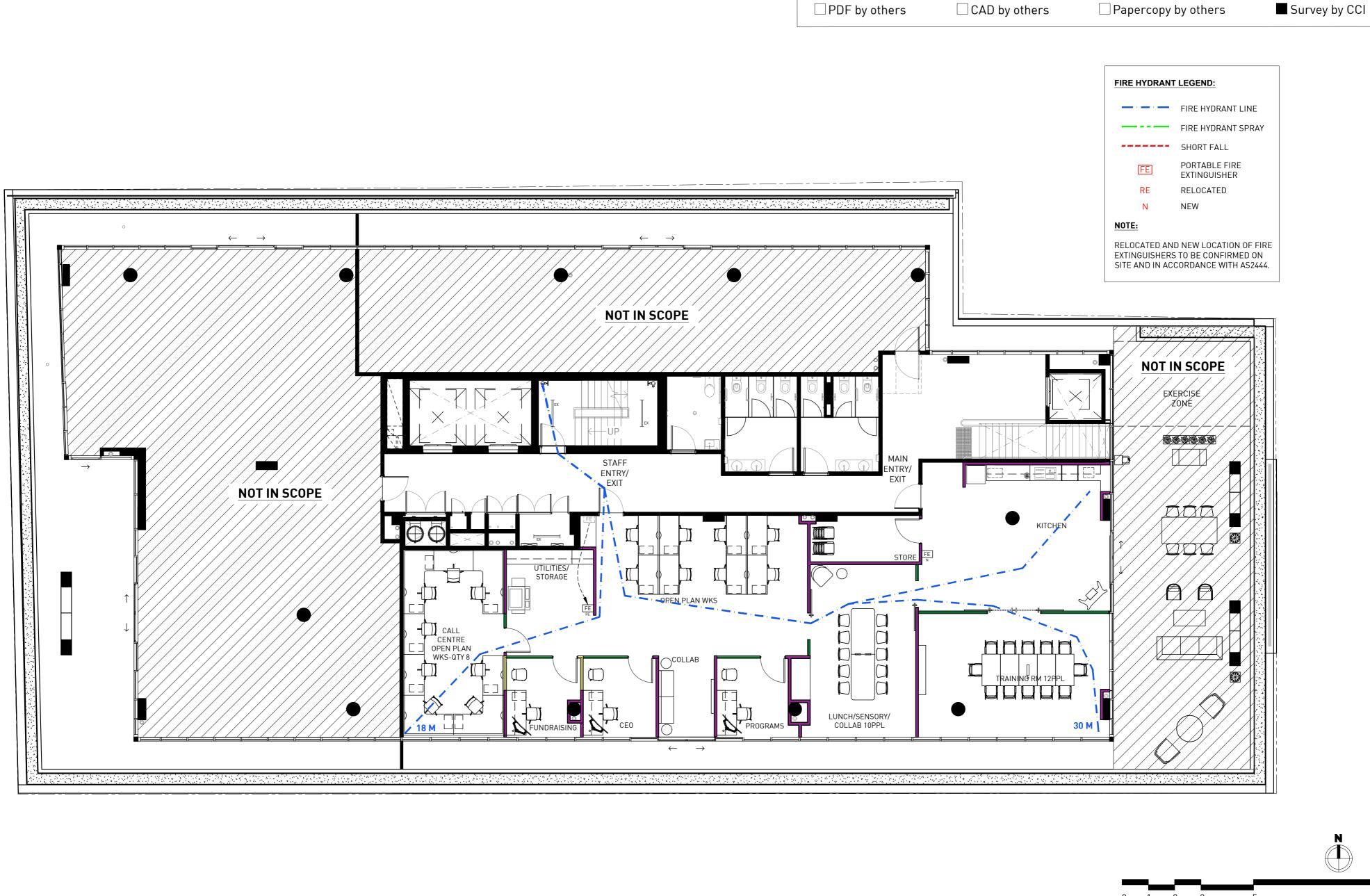


 \square PDF by others

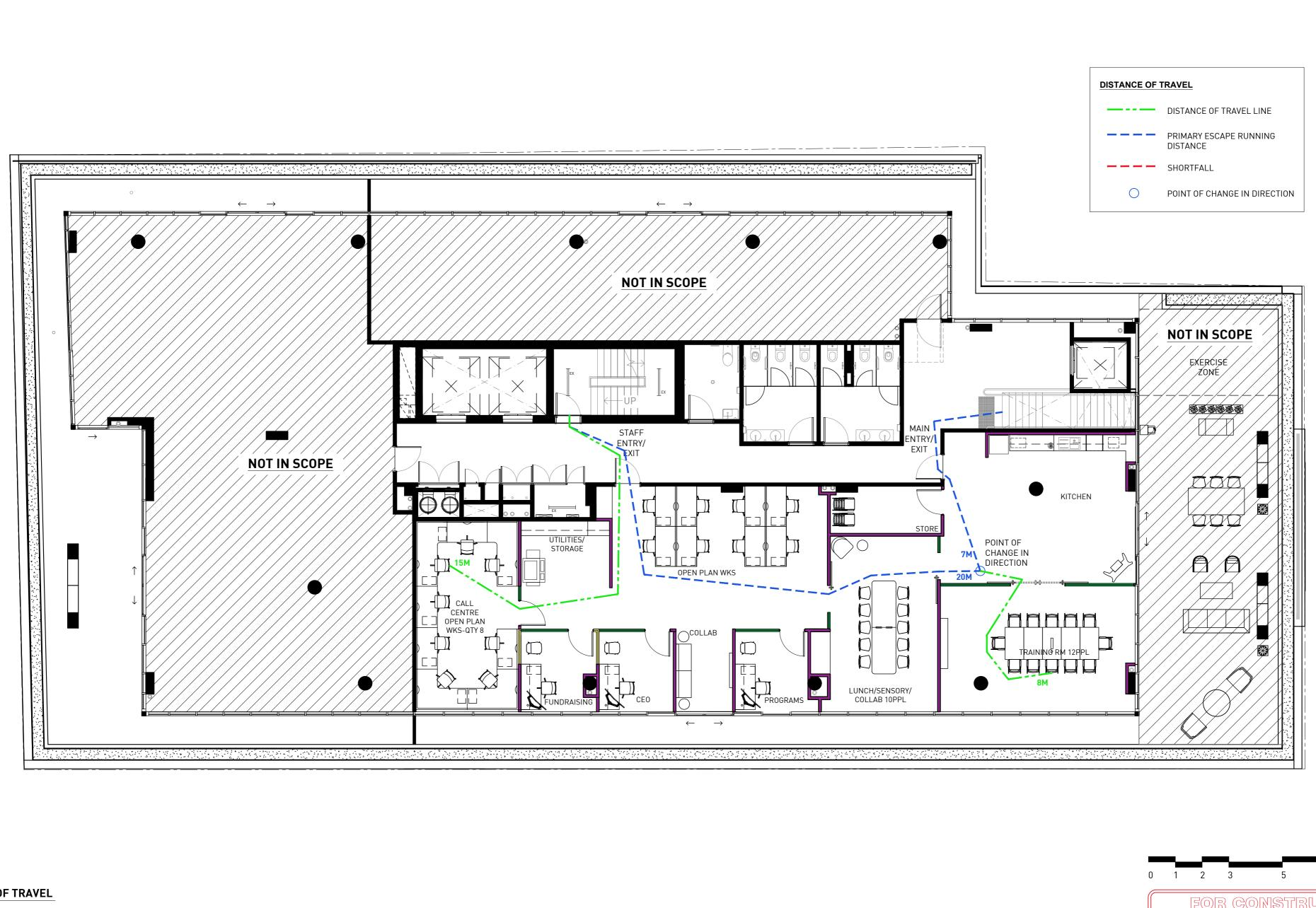
 \square CAD by others

☐ Papercopy by others







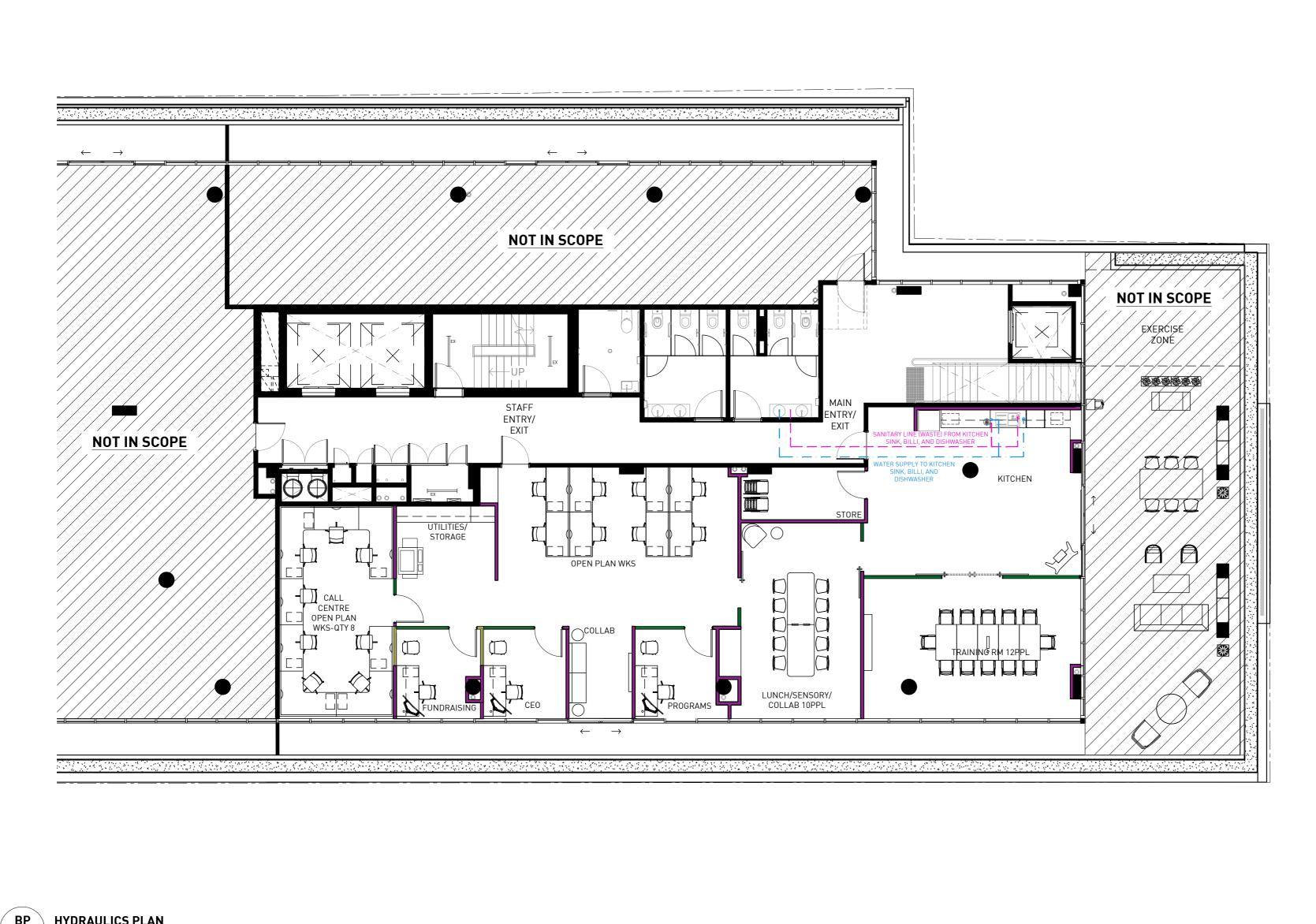


 \square PDF by others

 \square CAD by others

 \square Papercopy by others







 \square Papercopy by others

 \square PDF by others

 \square CAD by others

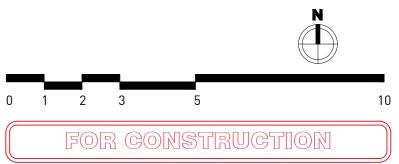
SANITARY (WASTE) PIPE LINE

WATER SUPPLY PIPE LINE

Survey by CCI

NOTE:

ALL NEW WATER AND WASTE POINT TO BE CONNECTED TO THE MAIN BUILDING WATER AND SEWAGE LINE. EXACT LOCATION TO BE DETERMINED ON SITE BY CONTRACTOR.



A1.09 1:100 @ A2	ULICS PLAN							FOR	CONSTRUC	GTION
☐ Preliminary ☐ Approval	GENERAL NOTES: This copyright on this drawing is reserved. It is issued to you in confidence and must not be reproduced or disclosed to third parties without our prior permission. Do not scale from this drawing.	WALL TYPE LEGEND FULL HEIGHT PARTITION WALL FULL HEIGHT NEW YORK STYLE GLAZING GLAZING	REV DESCRIPTION - FIRST ISSUE OF DRAWINGS	DATE DESIGN AND BUILD: 24.08.22		PROJECT	DISABILITY SPORT AND RECRI	EATION	EA/MT CHECKED	24.08.22
□ Building Permit■ Construction	This drawing is to be read in conjunction with all relevant consultants, specialist manufacturers drawings and specifications. Any discrepancies in dimensions or details on or between these drawings should be drawn to our attention. All dimensions are in millimetres unless noted otherwise.	FULL HEIGHT CUSTOM-HEIGHT STANDARD PARTITION + GLAZING STANDARD GLAZING ABOVE			concept. PEOPLE-POWERED WORKSPACES	DISABILITY SPORT & RECREATION	54182/40 LEVEL 1, 341 GEORGE STREET FITZROY VIC 3065 DATED 31 AUGU	667321253936/0 ST 2022	PROJECT NUMBER 1133	REVISION -
☐ Information☐ As Built	Any surveyed information incorporated within this drawing cannot be guaranteed as accurate unless confirmed by fixed dimension. Square metreage areas noted on this drawing are approximate only and have not been measured in accordance the property council of Australia's method of measurement guidelines 2019. Do not use to calculate nett lettable area.	CUSTOM-HEIGHT CUSTOM-HEIGHT PARTITION WALL PARTITION + NEW YOUR STYLE GLAZING ABOVE C===3 DEMOLITION WORKS			p: (03) 9650 8494 LV9, 140 BOURKE STREET, MELBOURNE, VIC 3000 w: www.conceptci.com.au w: www.conceptci.com.au	HYDRAULICS PLAN			1:100 @ A2	A1.09

